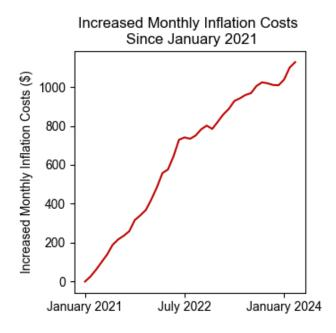
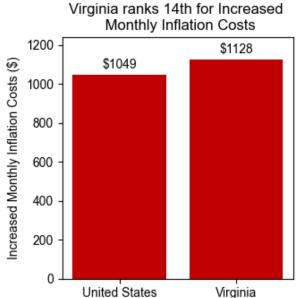
Virginia State Inflation Report for March 2024

Summary

Using the March 2024 Consumer Price Index data release by the Bureau of Labor Statistics, the Joint Economic Committee (JEC) State Inflation Tracker estimates that the average household in Virginia is paying \$1,128 more per month to purchase the same basket of goods and services as in January 2021.

Cumulatively, the average **Virginia** household has spent **\$24,961** more due to inflation since January 2021.





Breakdown

The Census Division where **Virginia** is located has seen cumulative inflation of **21.2 percent** since January 2021. This is **1.8 percentage points higher** than the national cumulative inflation since January 2021 of **19.4 percent**.

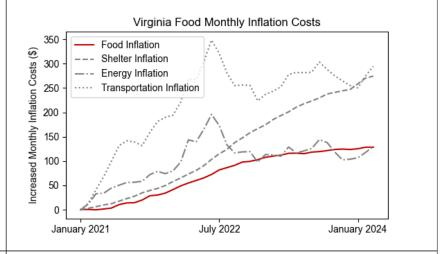
Compared to one year earlier, the average **Virginia** households needs to spend **\$240** more per month to maintain the same standard of living.

The JEC Inflation Tracker breaks down the increased cost to the average household in **Virginia** relative to January 2021 into four essential spending categories below:

Household Food Expenses

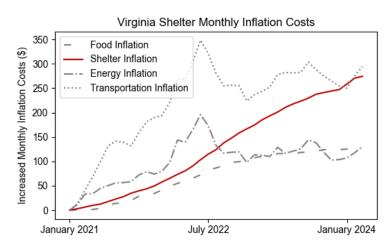
Compared to January 2021, the average household in **Virginia** is spending **\$128** more on food per month. This is **\$16 more** each month than one year ago.

Cumulatively, the average household in **Virginia** has spent **\$2,852** more on food due to inflation since January 2021.



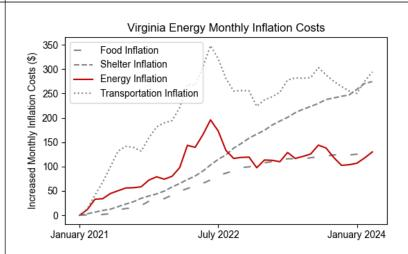
Household Shelter Expenses

Compared to January 2021, the average household in **Virginia** is spending **\$274** more on shelter per month. This is **\$81 more** each month than one year ago. Cumulatively, the average household in **Virginia** has spent **\$4,997** more on shelter due to inflation since January 2021.



Household Energy Expenses

Compared to January 2021, the average household in **Virginia** is spending **\$130** more on energy per month. This is **\$20 more** each month than one year ago. Cumulatively, the average household in **Virginia** has spent **\$3,939** more on energy due to inflation since January 2021.



Household Transportation Expenses

Compared to January 2021, the average household in **Virginia** is spending **\$294** more on transportation per month. This is **\$41 more** each month than one year ago. Cumulatively, the average household in **Virginia** has spent **\$8,555** more on transportation due to inflation since January 2021.

